⊖ ENPHASE.



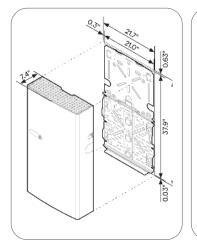


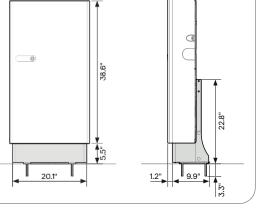
IQ Battery 5P

The IQ Battery 5P all-in-one AC-coupled system is powerful, reliable, simple, and safe. It has a total usable energy capacity of 5.0 kWh and includes six embedded grid-forming microinverters with a 3.84 kVA continuous power rating. It provides backup capability, and installers can quickly design the right system size to meet the customer needs.

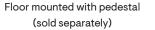
21.7'

Dimensions in inches





Wall mounted









© 2023 Enphase Energy. All rights reserved. Enphase, the e and CC logos, IQ, and certain other marks listed at <u>https://enphase.com/trademark-usage-guidelines</u> are trademarks of Enphase Energy, Inc. in the US and other countries. Data subject to change.

Powerful

- Provides 3.84 kVA continuous and 7.68 kVA peak power
- Doubles the available power per kWh of prior generations of IQ Battery
- Includes six embedded IQ8D-BAT Microinverters

Reliable

- 15-year limited warranty
- Cools passively with no moving parts or fans
- Uses wired communication for fast and consistent connection
- Updates software and firmware remotely

Simple

- Fully integrated AC battery system
- · Installs and commissions easily
- Supports Backup, Self-Consumption, and time-of-use (TOU) modes
- Offers homeowners remote monitoring and control from the Enphase App
- Field replaceable components

Safe

- Evaluated to UL 9540A for large scale fire testing and reduced separation distance as required in 2021 IRC R328.3.1, 2021 IFC 1207.1.5, and 2023 NFPA 855 15.3.1 and 9.1.5.1
- Uses lithium iron phosphate (LFP) chemistry for maximum safety and longevity

¹Follow all installation instructions and local codes and requirements of the Authority Having Jurisdiction (AHJ) when installing Enphase ESS.

IQ Battery 5P

MODEL NUMBER			
IQBATTERY-5P-1P-NA	The IQ Battery 5P system with integrated IQ Microinverters and battery management system (BMS) with battery controller		
WHAT'S IN THE BOX			
IQ Battery 5P unit	IQ Battery 5P unit (B05-T02-US00-1-3)		
ID cover and conduit cover	IQ Battery 5P cover with two conduit covers for the left and right sides of the unit		
Bottom mounting bracket and top shield	Bottom mounting bracket for mounting the battery on the wall. One top shield is required for UL9540A		
M5 seismic screws	Two M5 seismic screws for securing the battery unit on the bottom mounting bracket		
M4 grounding screws	Two M4 grounding screws for securing the top shield on the bottom mounting bracket		
M5 ID cover grounding screws	Two M5 ID cover grounding screws for the EMI/EMC requirement		
Cable ties	Six cable ties for securing field cables to the unit		
Control (CTRL) connector	Spare CTRL connector without resistor for CTRL wiring		
Control (CTRL) connector with resistor	Spare CTRL connector with resistor for CTRL wiring		
Quick Install Guide (QIG)	QIG for IQ Battery unit installation instructions		
OPTIONAL ACCESSORIES AND REPLACEMENT PARTS			
IQ8D-BAT-RMA	IQ8D-BAT Microinverter for field replacement		
B05-T02-US00-1-3-RMA	IQ Battery 5P Battery unit for field replacement		
B05-CX-0550-O	IQ Battery 5P cover for field replacement		
B05-PI-0550-O	IQ Battery 5P pedestal mount		
B05-CP-096-O	IQ Battery 5P conduit plates for field replacement. Includes one left-side and one right-side conduit plate		
B05-WB-0543-O	IQ Battery 5P wall bracket for field replacement. Includes one bottom mounting bracket and one top shield		
IQBATTERY-HNDL-5	IQ Battery 5P lifting handles. Includes one left-side and one right-side lifting handle		
B05-ACFB-080-0	IQ Battery 5P AC filter board for field replacement		
B05-BMSNA-0490-0	IQ Battery 5P BMS board for field replacement		
B05-CANB-063-O	IQ Battery 5P control communication board for field replacement		
B05-NICS-0524-O, B05-NUCS-0524-O	IQ Battery 5P control switch is preinstalled on the wiring cover for field replacement		
OUTPUT (AC)	@240 VAC ²		
Rated (continuous) output power	3.84 kVA		
Peak output power	7.68 kVA (3 seconds), 6.14 kVA (10 seconds)		
Nominal voltage/range	240/211-264 VAC		
Nominal frequency/range	60/57-63 Hz		
Rated output current (@240 VAC)	16 A		
Peak output current (@240 VAC)	32 A (3 seconds), 25.6 A (10 seconds)		
Load start capability	Up to 48 A LRA ³		
Power factor (adjustable)	0.85 leading0.85 lagging		
Maximum units per 20 A branch circuit	One unit (single-phase)		
Maximum conductor size supported	3 AWG		
Overcurrent protection device (OCPD) for 3 AWG cable	80 A		
Interconnection	Single-phase		
AC round-trip efficiency ⁴	90%		

 $^{\rm 2}\,{\rm Supported}$ in both grid-connected and backup/off-grid operation

³ Load start capability may vary

 $^{\rm 4}\text{AC}$ to the battery to AC at 50% power rating

IQ Battery 5P

BATTERY		
Total capacity	5.0 kWh	
Usable capacity	5.0 kWh	
DC round-trip efficiency	96%	
Nominal DC voltage	76.8 V	
Maximum DC voltage	86.4 V	
Ambient operating temperature range (charging)	-20°C to 50°C (-4°F to 122°F) non-condensing	
Ambient operating temperature range (discharging)	-20°C to 55°C (-4°F to 131°F) non-condensing	
Optimum operating temperature range	0°C to 30°C (32°F to 86°F)	
Chemistry	Lithium iron phosphate (LFP)	
MECHANICAL DATA		
Dimensions (HxWxD)	980 mm x 550 mm x 188 mm (38.6 in x 21.7 in x 7.4 in)	
Lifting weight	66.3 kg (146.1 lbs)	
Total installed weight	78.9 kg (174 lbs)	
Enclosure	Outdoor-NEMA 3R	
IQ8D-BAT Microinverter enclosure	NEMA type 6	
Cooling	Natural convection	
Altitude	Up to 2,500 meters (8,202 feet)	
Mounting	Wall-mount or pedestal-mount (sold separately)	
FEATURES AND COMPLIANCE		
Compatibility	Compatible with IQ and M Series Microinverters, IQ System Controller 3/3G, IQ Combiner 5/5C, and IQ Gateway for grid-tied and backup operation	
Communication	Wired control communication	
Services	Backup, Self-Consumption, TOU, and NEM integrity	
Monitoring	Enphase Installer Platform and Enphase App monitoring options; API integration	
Compliance	CA Rule 21 (UL 1741-SA), IEEE 1547:2018 (UL 1741-SB, 3rd Ed.) CAN/CSA C22.2 No. 107.1-16 UL 9540 ⁵ , UL 9540A, UN 38.3, UL 1998, UL 991, NEMA Type 3R, AC156 EMI: 47 CFR, Part 15, Class B, ICES 003 Cell module: UL 1973, UN 38.3 Inverters: UL 62109-1, IEC 62109-2	
LIMITED WARRANTY		
Limited warranty	>60% capacity, up to 15 years or 6,000 cycles ⁶	

⁵ Following local standards, choose a well-ventilated, non-habitable, indoor location (like a 2-car garage) or in an outdoor location, which is out of direct sunlight and where the ambient temperature and humidity are within -4°F to 113° F (-20°C to 45°C) and 5% to 95% RH, non-condensing.

⁶ Whichever occurs first. Restrictions apply

Revision history

REVISION	DATE	DESCRIPTION
DSH-00010-3.0	September 2023	 Updated product images. Editorial updates.
DSH-00010-2.0	July 2023	Added battery isometric view on the first page.Editorial updates.
DSH-00010-1.0	May 2023	Initial release.